

Vishay Semiconductors

Dual 1 Form B Solid State Relay

Features

- Dual Channel (LH1501)
- Isolation test Voltage 3750 V_{RMS}
- Typical R_{ON} 20 Ω
- Load Voltage 350 V
- Load Current 150 mA
- · High Surge Capability
- Linear, AC/DC Operation
- · Clean Bounce Free Switching
- Low Power Consumption
- SMD Lead Available on Tape and Reel

Agency Approvals

- UL File No. E52744
- CSA Certification 093751
- BSI

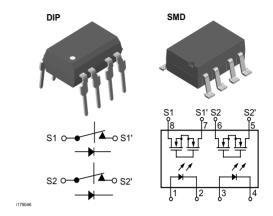
Applications

General Telecom Switching

- On/off Hook Control
- Ring Delay
- Dial Pulse
- Ground Start
- Ground Fault Protection

Instrumentation

Industrial Controls



Description

The LH1521 dual 1 Form B relays are SPST normally closed switches that can replace electromechanical relays in many applications. The relays are constructed as a multi chip hybrid device. Actuation control is via an Infrared LED. The output switch is a combination of a photodiode array with MOSFET switches and control circuity.

Order Information

Part	Remarks
LH1521BAC	Tubes, SMD-8
LH1521BACTR	Tape and Reel, SMD-8
LH1521BB	Tubes, DIP-8

LH1521BAC/BACTR/BB

Vishay Semiconductors



Absolute Maximum Ratings, $T_{amb} = 25$ °C Stresses in excess of the absolute Maximum Ratings can cause permanent damage to the device. Functional operation of the device is not implied at these or any other conditions in excess of those given in the operational sections of this document. Exposure to absolute Maximum Ratings for extended periods of time can adversely affect reliability.

SSR

Parameter	Test condition	Symbol	Value	Unit
Ambient temperature range		T _{amb}	- 40 to + 85	°C
Storage temperature range		T _{stg}	- 40 to + 125	°C
Pin soldering temperature	t = 10 s max	T _{sld}	260	°C
Input/output isolation voltage	t = 1.0 s, I _{ISO} = 10 μA max	V _{ISO}	3750	V _{RMS}
Pole-to-pole isolation voltage			1600	V
(S1 to S2) ¹⁾ (dry air, dust free, at sea level)				
LED continuous forward current		I _F	50	mA
LED reverse voltage	$I_R \le 10 \ \mu A$	V _R	5.0	V
DC or peak AC load voltage	$I_L \le 50 \mu A$	V _L	350	V
Continuous DC load current - one pole operating		IL	150	mA
Continuous DC load current - two poles operating		IL	110	mA
Peak load current (single shot)	t = 100 ms	I _P	400	mA
Output power dissipation (continuous)		P _{diss}	600	mW

¹ Breakdown occurs between the output pins external to the package.

Electrical Characteristics, $T_{amb} = 25$ °C Minimum and maximum values are testing requirements. Typical values are characteristics of the device and are the result of engineering evaluations. Typical values are for information only and are not part of the testing requirements.

Input

Parameter	Test condition	Symbol	Min	Тур.	Max	Unit
LED forward current, switch turn-on	$I_L = \pm 150 \text{ mA}, t = 10 \text{ ms}$	I _{Fon}	0.2	0.9		mA
LED forward current, switch turn-off	V _L = ± 300 V	I _{Foff}		1.0	2.0	mA
LED forward voltage	I _F = 10 mA	V _F	1.15	1.22	1.45	V

Output

Parameter	Test condition	Symbol	Min	Тур.	Max	Unit
ON-resistance	$I_F = 0 \text{ mA}, I_L = 50 \text{ mA}$	R _{ON}		20	25	Ω
OFF-resistance	$I_F = 5.0 \text{ mA}, V_L = \pm 100 \text{ V}$	R _{OFF}	0.1	1.4		GΩ
Off-state leakage current	$I_F = 5.0 \text{ mA}, V_L = \pm 350 \text{ V}$			0.08	1.0	μΑ
Output capacitance	$I_F = 5.0 \text{ mA}, V_L = 50 \text{ V}$			50		pF

Document Number 83820 www.vishay.com Rev. 1.2, 26-Apr-04



Vishay Semiconductors

Transfer

Parameter	Test condition	Symbol	Min	Тур.	Max	Unit
Capacitance (input-output)	V _{ISO} = 1.0 V	C _{IO}		3.0		pF
Turn-on time	$I_F = 5.0 \text{ mA}, I_L = 50 \text{ mA}$	t _{on}		2.0	3.0	ms
Turn-off time	$I_F = 5.0 \text{ mA}, I_L = 50 \text{ mA}$	t _{off}		1.0	3.0	ms

Typical Characteristics (T_{amb} = 25 °C unless otherwise specified)

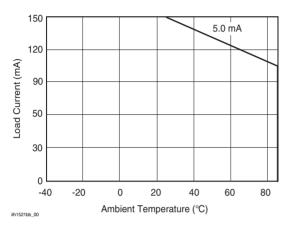
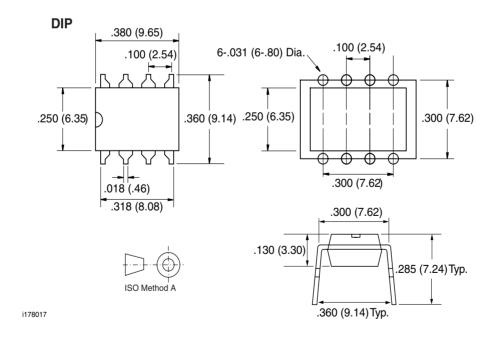


Fig. 1 Recommended Operating Conditions

Package Dimensions in Inches (mm)



Document Number 83820 www.vishay.com

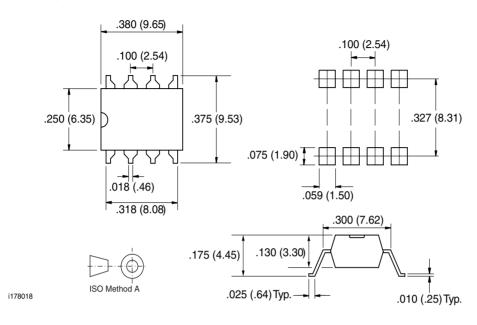
LH1521BAC/BACTR/BB

Vishay Semiconductors

VISHAY

Package Dimensions in Inches (mm)

SMD



LH1521BAC/ BACTR/ BB



Vishay Semiconductors

Ozone Depleting Substances Policy Statement

It is the policy of Vishay Semiconductor GmbH to

- 1. Meet all present and future national and international statutory requirements.
- 2. Regularly and continuously improve the performance of our products, processes, distribution and operatingsystems with respect to their impact on the health and safety of our employees and the public, as well as their impact on the environment.

It is particular concern to control or eliminate releases of those substances into the atmosphere which are known as ozone depleting substances (ODSs).

The Montreal Protocol (1987) and its London Amendments (1990) intend to severely restrict the use of ODSs and forbid their use within the next ten years. Various national and international initiatives are pressing for an earlier ban on these substances.

Vishay Semiconductor GmbH has been able to use its policy of continuous improvements to eliminate the use of ODSs listed in the following documents.

- 1. Annex A, B and list of transitional substances of the Montreal Protocol and the London Amendments respectively
- 2. Class I and II ozone depleting substances in the Clean Air Act Amendments of 1990 by the Environmental Protection Agency (EPA) in the USA
- 3. Council Decision 88/540/EEC and 91/690/EEC Annex A, B and C (transitional substances) respectively.

Vishay Semiconductor GmbH can certify that our semiconductors are not manufactured with ozone depleting substances and do not contain such substances.

We reserve the right to make changes to improve technical design and may do so without further notice.

Parameters can vary in different applications. All operating parameters must be validated for each customer application by the customer. Should the buyer use Vishay Semiconductors products for any unintended or unauthorized application, the buyer shall indemnify Vishay Semiconductors against all claims, costs, damages, and expenses, arising out of, directly or indirectly, any claim of personal damage, injury or death associated with such unintended or unauthorized use.

> Vishay Semiconductor GmbH, P.O.B. 3535, D-74025 Heilbronn, Germany Telephone: 49 (0)7131 67 2831, Fax number: 49 (0)7131 67 2423

Document Number 83820 www.vishay.com Rev. 1.2, 26-Apr-04